## E-file User Alert

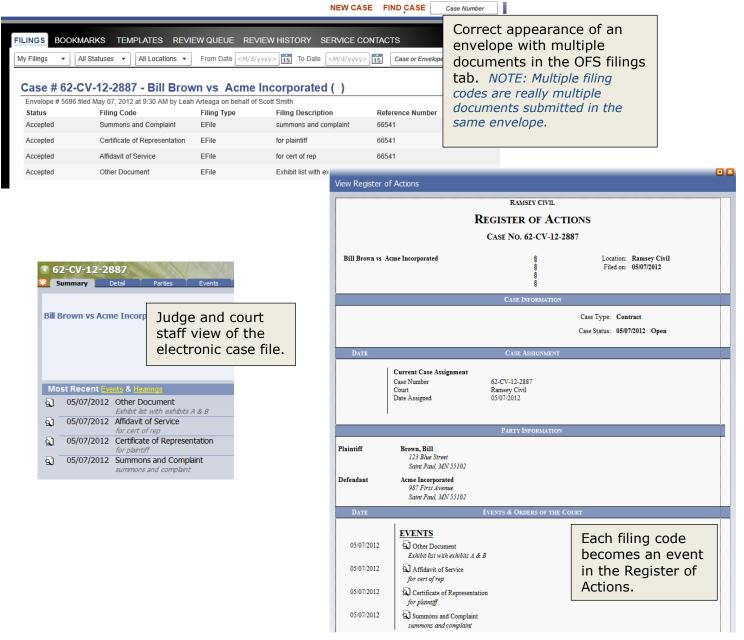
Filings which include multiple lead documents per selected event are negatively affecting the court record and are making it very difficult for Judicial Officers and Court staff to quickly find and efficiently locate selected lead documents in the electronic record. Filers are being contacted in order to remedy this issue as soon as possible. The Courts cannot resolve this filing issue alone and are asking for your help to avoid delays in processing your e-filed documents. Please review and follow the proper e-filing procedure below and contact either Court with questions. Thank you.

2nd District:4th District:Phone: 651.266.8275Phone: 612.543.4000Email 2nd DistrictEmail 4th District Court e-File Team

## Correct way to file

Add a separate filing code for each document being submitted (refer to the filing guide or below for more specific details). Each filing will then be visible as an event in the Register of Actions. The attachments portion of the filing should **only** be used for documents that are a part of the lead document such as exhibits, and NOT for filing separate documents.

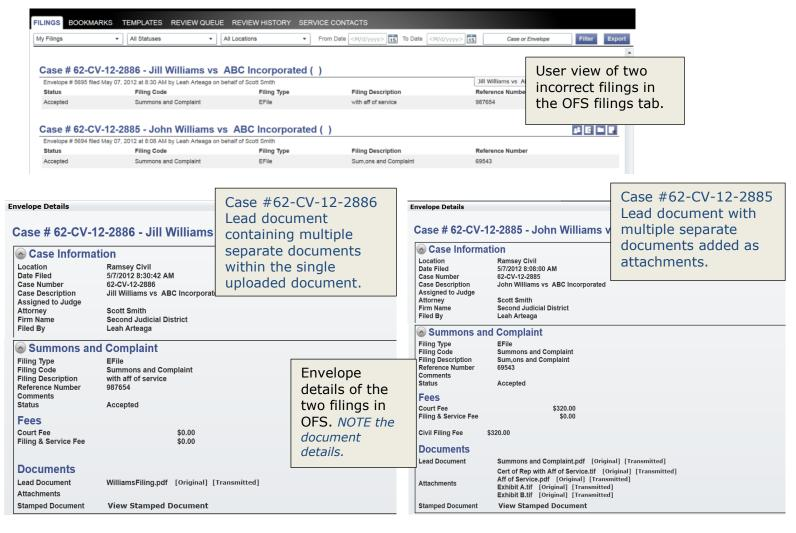




Below are two examples of an incorrect filing and the result on the court record.

- Lead document with multiple separate documents added as attachments
- Lead document containing multiple separate documents within the single document

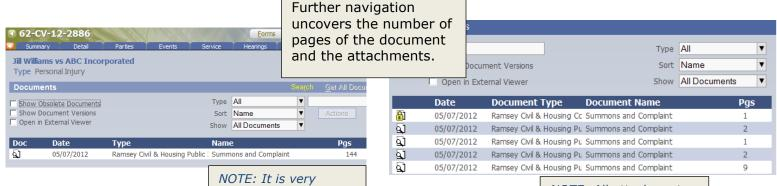
In both cases only one filing code was selected for an entire envelope, which has various separate documents being filed. When they enter the court system all documents are only available under the single filing code, which means only one event in the Register of Actions. Judges are only able to see that one event and all other documents submitted are basically buried when viewing the case electronically. The documents are hidden from view because they all appear within the single event and in order to find them the judge needs to search the entire large document.





Judge and court staff person view of the electronic case file. NOTE: Only the lead document of summons and complaint is visible.

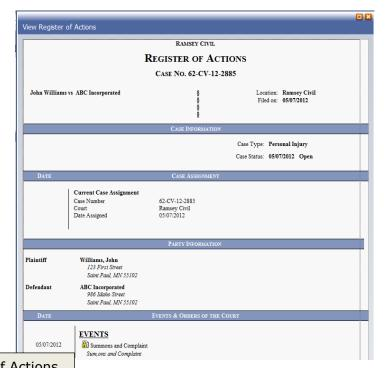




NOTE: It is very difficult to find the correct documents in a 144 page document.

NOTE: All attachments receive the name of the lead document.





NOTE: Only the lead document of summons and complaint is recorded. In order for all documents to be correctly listed in the Register of Actions they must each be submitted with their own filing code. (See the correct way to file above).