INSTRUCTIONS

Exhibit List and List of Supporting Documents

FAMILY CASES

When getting ready for a trial, you may need to have an **Exhibit List** (FAM902), which is a list of all of the documents and objects you plan to offer into evidence.

Affidavits: List of Supporting Documents

A **List of Supporting Documents** (FAM903) can be used to list the documents that you believe support the facts stated in your *Affidavit* or other pleading.

The Court has forms and instructions, for some types of cases, as a general guide to the court process. These instructions explain the steps in more detail and answer common questions, but are not a full guide to the law. Court employees may be able to give general information on court rules and procedures, but they cannot give legal advice.

Got a question about court forms or instructions?

- Visit www.MNCourts.gov/SelfHelp
- Call the MN Courts Self Help Center at (651) 435-6535

Not sure what to do about a legal issue or need advice?

- Talk with a lawyer
- Visit www.MNCourts.gov/Find-a-Lawyer.aspx

Helpful materials may be found at your public county law library. For a directory, see http://mn.gov/law-library/research-links/county-law-libraries.jsp. For more information, contact your court administrator or call the Minnesota State Law Library at 651-297-7651.

NOTE: The *Civil Trial Booklet*, CIV201 (http://mncourts.gov/GetForms.aspx?c=7&f=161), has information about preparing for trial. The "Preparing Evidence" section talks about Witness Lists and Exhibit Lists.

You will need a copy of your *List* (and any attachments) for each party in the case and for yourself. If there is a *trial*, you may need another copy for the judicial officer.

The Caption

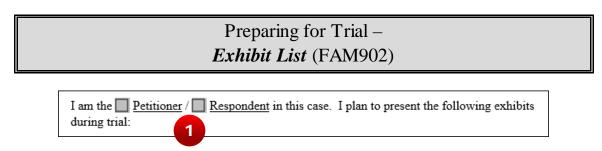
State of Minnesota County Judicial District: Court File Number: Case Type: Petitioner Name of Form Vs Respondent

Each *List* has a **caption** at the top of the page. Look at a current order or other document from your case for the:

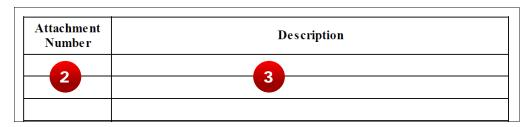
- 1. County where the case is located.
- 2. Judicial district number, court file number; and case type.
- 3. Name of Petitioner.
- 4. Name of Respondent.

NOTE: If you are listed as the Petitioner on the current order or other document, then you will still be the Petitioner. If you are listed as a Respondent, then you will still be the Respondent.

Exhibit List



1. After the caption, check the box telling if you are the Petitioner or Respondent.



- 2. Look at the pretrial order issued in your case; it may contain a numbering system you should use. If not, then check with court administration or your judicial officer's clerk. Mark each document or object with an exhibit number you've been assigned to use. The *Civil Trial Booklet* has more information about this. See http://mncourts.gov/GetForms.aspx?c=7&f=161.
- 3. Describe each exhibit. If you need more space to list your trial exhibits, add another piece of paper.
- 4. Date, sign, and print your name at the bottom of the form.



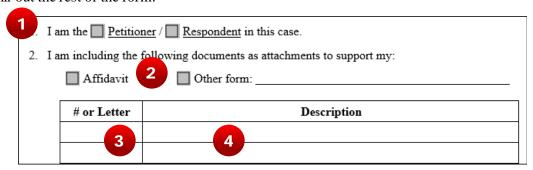
List of Supporting Documents

Supporting an *Affidavit* or Other Pleading *List of Supporting Documents* (FAM903)

A *List of Supporting Documents* may help you organize the documents that support your affidavit or other pleading. The documents listed are not "exhibits," and there is no trial (but there might be a hearing).

Fill out the caption (described above).

Then fill out the rest of the form:



- 1. Check the box showing your role in the case (Petitioner or Respondent).
- 2. If these documents support your *Affidavit*, check that box. It they support a different form, fill in the name of the form on the line.

Put a number on each of the attachments (for example, "Attachment 1," "Attachment 2," etc.).

- 3. List each attachment number.
- 4. Describe each attachment.
- 5. Date and sign the form, then print your name.



Remember: You will need a copy of your List (and any attachments) for each party in the case and for yourself. If there is a trial, you may need another copy for the judicial officer.