INSTRUCTIONS

Summary Real Estate Disposition Judgment Form (SREDJ)

Important Notices and Resources

The Court has forms and instructions, for some types of cases, as a general guide to the court process. These instructions explain the steps in more detail and answer common questions but are not a full guide to the law. Court employees may be able to give general information on court rules and procedures, but they cannot give legal advice.

Have questions about court forms or instructions?

- Visit www.MNCourts.gov/SelfHelp
- Call the Statewide Self-Help Center at 651-435-6535

Not sure what to do about a legal issue or need advice?

- Talk with a lawyer
- Visit www.MNCourts.gov/Find-a-Lawyer.aspx
- Helpful materials may be found at your public county law library. For a directory, see http://mn.gov/law-library/research-links/county-law-libraries.jsp. For more information, contact court administration or call the Minnesota State Law Library at 651-297-7651.

Forms you need for this process:

- Summary Real Estate Disposition Judgment, form number 80.1.2 found on the Minnesota Department of Commerce's website at https://mn.gov/commerce/business/real-estate/forms.jsp. Direct link to form https://mn.gov/commerce/business/real-estate/forms.jsp. Direct link to form https://mn.gov/commerce/business/real-estate/forms.jsp. Direct link to form https://mn.gov/commerce/business/real-estate/forms.jsp.
- Certified Copy of your final divorce Judgement and Decree.

Overview of Steps:

- Complete the *Summary Real Estate Disposition Judgment* (SREDJ) form following all of the steps in these instructions.
- File the completed SREDJ form with the court for the judicial officer to sign.

- Request a certified copy of the SREDJ form after the judicial officer signs it (copy fee is required).
- File a certified copy of the SREDJ with the County Recorder.

General Information about the Summary Real Estate Disposition Judgment Form (SREDJ)

The information contained in this document is not intended as legal advice but as a general guide to you to explain the legal process. If you do not understand any of these procedures, talk to an attorney. Court staff cannot give legal advice.

Under Minnesota law, both spouses have an interest in real estate, even if only one spouse's name is on the deed or title of the property.

Proof of divorce and proof of who was awarded interests in the real estate is usually recorded in the real estate records before selling or mortgaging the property after the divorce.

To give that proof, the complete divorce decree can be filed in the real estate records. Or, a short version of the divorce decree can be filed, called *Summary Real Estate Disposition Judgment* Form (SREDJ). The SREDJ only includes information needed for real estate title purposes. If you file the SREDJ, information about your children, work, and other personal matters is not available in the county real estate records.

Step 1

Get the SREDJ Form and a copy of your divorce Judgment and Decree

- The Summary Real Estate Disposition Judgment Form is available on the Minnesota
 Department of Commerce's website at https://mn.gov/commerce-stat/ucb/80.1.2SummaryRealEstateDispositionJudgment.pdf. On the Department of
 Commerce's website, this form is also referred to as "Minnesota Uniform Conveyancing
 Blanks Form 80.1.2."
- 2. You will also need a copy of your final divorce Judgment and Decree. Depending on the kind of divorce you had, your Judgment and Decree may be called:
 - Findings of Fact, Conclusions of Law, Order for Judgment, Judgment and Decree; or
 - Stipulated Findings of Fact, Conclusions of Law, Order for Judgment, Judgment and Decree; or

Joint Petition, Agreement, and Judgment and Decree

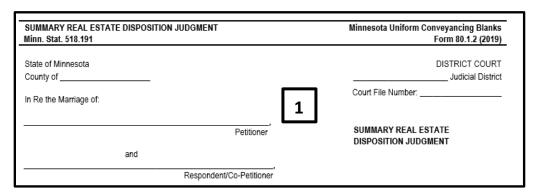
If you do not have a copy of your Judgment and Decree, you can request a copy from court administration in the county where your divorce was finalized. Generally, copy requests need to be made in writing or in person. There will be a copy fee for the certified copy. Information on how to request copies is available on the Copy Requests Help Topic at www.mncourts.gov/Help-Topics/Copy-Request.aspx. Contact information for court administration in each county can be found at www.mncourts.gov/Find-Courts.aspx. For more instructions about requesting a copy from court administration, go to Step 4.

Step 2

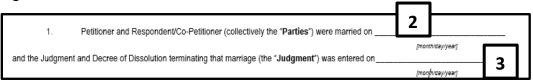
Fill out the Summary Real Estate Disposition Judgment Form

Note:

- All information on the SREDJ form is required; this means each blank should have an answer, unless the instructions say otherwise.
- Each answer you write **must exactly match** the information in your Judgment and Decree.



1. Fill out the caption (the County, Judicial District, Court File Number, and first, middle, and last names of Petitioner and Respondent/Co-Petitioner) exactly like it is written on your Judgment and Decree.



2. Write the date you were married.

3. If your divorce is not final yet, leave the next line blank. If your divorce is final, write in the date of entry of the Judgment and Decree. The date of entry is the date the court administrator "entered" your decree and signed it. This may be different from the date the Judicial Officer signed the decree. Look for the date of entry on the last page of your decree.

2.	The Parties were represented as follows:		
	4	Petitioner [check applicable box and complete the blank if applicable] was not represented by an attorney: was represented by the following attorney: Name of Petitioner's Attorney:	
	5	Respondent/Co-Petitioner [check applicable box and complete the blank if applicable] was not represented by an attorney was represented by the following attorney: Name of Respondent/Co-Petitioner's Attorney:	

- 4. If the Petitioner (the first person listed in your caption on the top of the page) represented themselves in the divorce case and did not have an attorney, check the box "was not represented by an attorney." If the Petitioner did have an attorney, check the box "was represented by the following attorney" and write the name of the attorney.
- 5. If the Respondent/Co-Petitioner (the second person listed in your caption on the top of the page) represented themselves in the divorce case and did not have an attorney, check the box "was not represented by an attorney." If the Respondent/Co-Petitioner did have an attorney, check the box "was represented by the following attorney" and write the name of the attorney.

The Summons and Petition were served on Respondent/Co-Petitioner:			
joint petition for dissolution, no summons required under Minn. Stat. 518.09 personally, pursuant to Minn. R. Civ. P. 4.03(a) or Minn. Stat. 543.19 by publication, as follows:			
Legal newspaper(s)	County(ies)	Dates of publication	


- 6. Check the box that matches the way the divorce *Summons* and *Petition* was served (the paperwork that started your divorce case) on the other party:
 - ✓ Check "joint petition for dissolution, no summons required" if you filed your divorce together because you agreed on all issues when you first filed for divorce.

- ✓ Check "personally" if the spouse who started the divorce served the other spouse by having someone else hand-deliver the divorce papers OR if your spouse signed an *Admission of Service* or a *Waiver of Service*.
- ✓ Check "by publication" if the spouse who started the divorce served the other spouse by publishing notice of the divorce in a legal newspaper AND write in the information about:
 - The name of the legal newspaper*,
 - The county the legal newspaper was circulated* in, and
 - The three dates the notice was published.*
 - *This information is on the *Affidavit of Publication* and attached newspaper clipping the newspaper sent you after publication was finished. Please read it carefully.

Note: If you don't know how service was done, you can check your divorce case record to see if an *Affidavit of Service, Admission of Service, Waiver of Service, or an Affidavit of Publication* was filed. You can access some case records on the court's website at www.mncourts.gov/mcro. You could also go to a courthouse or try contacting court administration in the county where your divorce case was filed. Contact information for each court can be found at www.mncourts.gov/Find-Courts.aspx.

4.	The Judge (and referee, if any) who signed the Order for Judgment was	7	
----	---	---	--

7. Write the name of the judicial officer who signed your Judgment and Decree. If a judicial officer has not signed your Judgment and Decree yet, leave this line blank.



- 8. Check the boxes that match the way your case moved forward after your divorce case was started, shown above as **a**, **b**, **OR c**:
 - **Note:** For a or b, the legal description is not the street address. If you cannot check "yes" because the legal description is not included, or if you're not sure if the legal description is complete or correct, then **STOP** and get legal advice from an attorney before continuing.
 - a. Check "Stipulation or Joint Petition for Dissolution" if your case was started with a Joint Petition (you filed your divorce case together with your ex-spouse because you agreed on all issues when you first filed for divorce) OR if you and your spouse didn't file your case together but later came to an agreement and filed a Stipulation telling the court what your agreement was.
 - Then check "yes" if the legal description for the real estate is written in the Joint Petition or Stipulation.
 - b. Check "**Default**" if one spouse started the divorce by serving the *Summons* and *Petition* and the other spouse did not file an *Answer*, did not sign a Stipulation, and did not attend a court hearing.
 - Then check "yes" if the legal description for the real estate is written in the Petition.
 - Then check "yes" if the *Petition* says who should get the real estate AND the Judgment and Decree matches what was asked for in the *Petition*.
 - **Note:** if you cannot check "yes", then **STOP** and get legal advice from a lawyer before continuing.
 - If there was a court hearing in your case, write in the names of the people
 who appeared in court. If you or your spouse were not represented by a
 lawyer in court, you can write in your names. If you, or your spouse had a
 lawyer represent you in court, you can write the lawyers names. If there
 was not a hearing in your case you may leave it blank or write "no hearing
 was held."
 - c. Check "Trial" if one spouse started the divorce by serving the Summons and Petition and you had a trial.
 - Then write in the names of the people who appeared in court. If you or your spouse were not represented by a lawyer in court, you can write in your names. If you, or your spouse had a lawyer represent you in court, you can write the lawyers names.

	6.	The Judgment changed the name of: [check the applicable box and complete the applicable blanks]
		□ Petitioner
٣	Ь.	To:
(a I	[insert Petitioner's new name]
Ľ		☐ Respondent/Co-Petitioner
		To:
		(insert Respondent/Co-Petitioner's new name)
		□ Neither party

9. If your Judgment and Decree changed your and/or your spouse's name, check the box next to which party's name was changed and write the new name exactly as it appears in your Judgment and Decree. If neither party's name was changed, check the box next to "neither party."

7.	The Judgment listed the following former names of: [check the applicable box and complete the applicable blanks] □ Petitioner
0	[Insert Petitioner's former name(s)] Respondent/Co-Petitioner
	[Insert Respondent/Co-Petitioner's former name(s)]

10. If your Judgment and Decree listed former names (names you've been known as in the past) for you or your spouse, check the box next to which party has former names listed in the Judgment and Decree and write the former names <u>exactly</u> as it appears in your Judgment and Decree. If neither party had former names listed in the Judgment and Decree, check the box next to "neither party."

Note: The next section of the form, **section 8**, has 7 parts (a-g) for each parcel (piece) of real estate. If you have more than one parcel of real estate, you will need to give this information for each parcel. You can put the information for "Parcel 1" here. There is space for additional parcels on the pages after the signature line on a page marked "Exhibit A". If only have one parcel of real estate you do not need to write on or file the "Exhibit A" pages after the signature line.

Also note: For section 8, you can either:

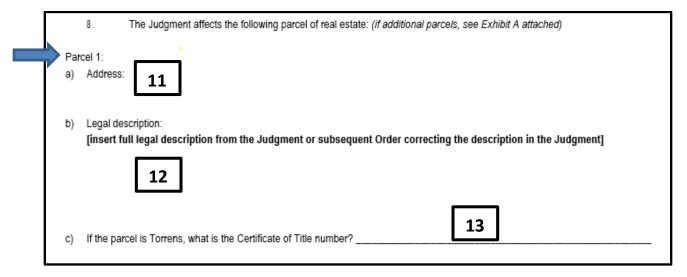
- Write in your answers to section 8 on this form following the instructions starting with number 9 below, or
- Write "See Exhibit A attached" in section 8 and then attach:
 - o If you filed a *Joint Petition*: A copy of the **Real Estate Attachment**

OR

O If you did NOT file a Joint Petition: A copy of the pages or paragraphs in your Judgment and Decree (court order) that describe and award the real estate, including paragraphs describing liens, mortgaes, or other interest or conditions affecting the property. Do not attach a copy of your whole Judgment and Decree.

If you decide to write "See Exhibit A attached" and attach one of the things listed above, you can write "Exhibit A" on the top of the copy you attach. You do not need write anything or file the need to write on or file the "Exhibit A" pages after the signature line of this form.

Section 8



- 11. Write the street address exactly as it is written in your Judgment and Decree.
- 12. Write the legal description exactly as it is written in your Judgment and Decree. (For example: Lot 1, Block 2, Mims Addition to Minneapolis)
- 13. Write the certificate number for your parcel if your parcel is Torrens property.

NOTE: There are two different recording systems for land in Minnesota. The Torrens system and the abstract system. If you're not sure if your property is Torrens property, you can contact the office of the County Recorder for the county where the property is located.

d)	The Judgment awards an interest in the above-described real estate to the following persons:			
	Person(s) awarded an interest	Property interes	st awarded	_
	14		15	
e)	e) The Judgment creates the following marital liens, if any: [if none, so state]			
	Person(s) awarded an interest	Property interes	st awarded	
	16		17	
			<u> </u>	<u> </u>

- 14. Write the names of the personswho were awarded an interest in the real estate. Write their name exactly as it is written in the Judgment and Decree.
- 15. Write what kind of property interest the person was awarded. Write the interest exactly as it is written in the Judgment and Decree. (For example: All right, title and interest of the parties).
- 16. Your *Judgment and Decree* may have a section in it where a "marital lien" is awarded. If one was awarded, write the name of the person who was awarded the lien. If no martial lien was created then write "NONE."
- 17. Write the interest exactly as it is written in the Judgment and Decree. (For example: [Pary] is awarded a marital lien in the amount of [X].) If no martial lien was created then write "NONE."

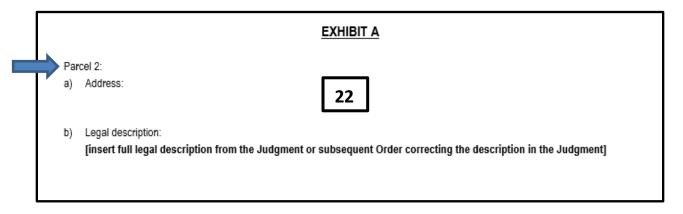
f)	The Judgment describes the following existing liens, mortgages, encumbrances, or other interests in the above-described real estate: [if none, so state]		
	Person(s) with described interest		Nature of described interest
		18	19
g)	g) The Judgment sets forth the following triggering or contingent events affecting the disposition of the above-described real estate: [if none, so state]		
	20		

- 18. Write the information about the person (or entity, like the bank) who has a lien, mortgage, or other interest in the property. Write it exactly as it is written in the Judgment and Decree. (For example: ABC Bank of Minnesota or John Smith). If ther are no liens on the property, write "NONE."
- 19. Write the kind of interest the entity or person you listed has. Write it exactly as it is written in the Judgment and Decree. (For example: Mortgage, or "a lien in the amount of \$50,000 to be paid to John Smith when the property is sold or when John Smith remarries.") If ther are no liens on the property, write "NONE."

20. Write any events that affect the property interest. Write it exactly as it is written in the Judgment and Decree. (For example, John Smith must refinance the mortgage and pay Jess Smith within 1 year of John Smith remarrying or list the property for sale."). If there are no triggering events, write "NONE."

This Summary Real Estate Disposition Judgment, or a certified copy hereof, may be recorded in place of the original Judgment in the office of any county recorder or registrar of titles in which any parcel of real estate described herein is located, with the same effect as the recording of the full Judgment would have had. An amended summary real estate disposition judgment may not be used to add omitted property to a Judgment, unless the Court determines in the Order authorizing the issuance of the amended summary real estate disposition judgment that the omitted property is an integral or appurtenant part of real property already properly included in the Judgment.			
Approval of Summary Real Estate Disposition Judgment:			
Dated:	By the Court: Judge		
Dated:	Court Administrator By: Deputy		

21. Do Not Sign. This is where the court will sign.



22. You may or may not need this Exhibit A.

If you are writing your information for section 8 on the form and have a second parcel or property, write the information for the second parcel of property on Exhibit A. The form has space for up to three parcels of property. If you have more parcels than that you can make copies of Exhibit A and write "parcel 4," etc., to include the information about your other parcels. If you do not have a second parcel of property you do not need to fill out or file this Exhibit A.

If you did not write your information for section 8 on the form and instead wrote "See Exhibit A" and attached copies of the sections of your divorce papers that talk about your real estate (as explained above) you do not need to complete and file this Exhibit A.

Step 3

File the Summary Real Estate Disposition Judgment Form with the court in the county where your divorce case is

- 1. If you file the SREDJ form with your divorce papers before the judcicial officer has signed the Judgment and Decree, the judicial officer will sign the SREDJ and your Judgment and Decree at the same time.
- 2. If you are already divorced (the judicial officer signed your Judgment and Decree and the judgment has been entered) you can still file the SREDJ form with the court and the judicial officer will sign it. It may take some time before they sign the form.

Step 4

Get a copy of the signed Summary Real Estate Disposition Judgment Form

Once the judicial officer signs the SREDJ form, the signed form will be in your court file. You may request a copy from court administration in the county your divorce case is in. You can request a plain copy for your records, but you will need a certified copy if you plan on filing it with the County Recorder. There will be a copy fee for each certified copy you ask for.

Information on how to request copies is available on the Copy Requests Help Topic at www.mncourts.gov/Help-Topics/Copy-Request.aspx.

- 1. Gather information for your copy request to give to court administration. It will be helpful if you can give court administration:
 - Your name and your spouse's name;
 - Court file number of your divorce case;
 - Name of the document: signed Summary Real Estate Disposition Judgment;
 - Approximate date the document was filed in the case;
 - Number of plain copies you are requesting; and
 - Number of certified copies you are requesting.

Reminder: If you are planning to record the SREDJ with the County Recorder, you will need a **certified copy**.

2. Contact court administration to request a copy of the signed *Summary Real Estate Disposition Judgment* (SREDJ). To find contact information for court administration in the county your divorce case is in you can visit the court's website at www.mncourts.gov/Find-Courts.aspx

You can request a certified copy of your SREDJ from court administration by:

- Going to the courthouse in person and asking for a copy;
- Calling and asking if they can accept a copy request over the phone; or
- Mailing a letter to court administration asking for a copy.

Reminder, there is a copy fee for each certified copy you request. To find out what the copy fee is for your request, you can contact court administration.